## MAPLE LEAF + HOMES

Home Planning Guide







### Table of Contents

EXTERIOR DOORS	1-3
WINDOWS	4
INTERIOR DOORS	5
MOULDING	6-7
SHINGLES	8
SIDING	9-13
KITCHEN CABINETS	14-15
COUNTERTOPS	16-17
BATHROOM FAUCETS	18
KITCHEN FAUCETS	19
SINKS	20
SHOWERS	21
HEATING	22
LIGHT FIXTURES	23
FLOORING	24-27
NOTES	28-29



# TRADITIONAL SERIES

### Vision, obscure and venting glass.

Our Traditional Series offers both a stylish and economical option. Traditional doors are crafted to the most rigorous quality standards to be beautiful, practical, strong and durable. You can choose from a variety of designs and decorative grill styles, plus add options like energy-efficient LoE Argon glazing, to create an affordable and attractive entryway for your home.







































194 2 Panel London





For detailed information about all of our window and door options, visit us at **peterkohler.ca** or your local Peter Kohler dealer.



 $^*$ Vent kit grills only available in 3/4" Georgian (white or tan) or 5/8" Flat Colonial (white or tan).  $^*$ Thumb latch optional.



## **ELEGANCE SERIES**



CATCHET PATINA | 22x14<sup>7/6</sup>



CACHET PATINA & ZINC 22x48



PATINA 22x64 & 22x36



BISTRO PATINA | 22x48



## CLASSIC SERIES



DISCRETION | 22x64

DISCRETION | 22x48

DISCRETION | 22x36

### Decorative and stained glass.

Elegant styles and superior performance. The Elegance Series with its unique design styles and impressive variety of options is the ultimate entrance system for your home. Elegance doors combine high performance seals for increased energy efficiency, stylish caming options and accents for unmatched beauty. Options include a variety of decorative glass kits, sidelites and colors. Elegance Series doors, built with uncompromising expertise and unsurpassed quality, offer the ideal blend of beauty and charm to make your home's entrance possibilities a reality.



ΔIIURF ZINC | 22X36



CATHEDRAL PATINA | 22x48



LOUNGE ZINC | 22x48



MYSTIQUE ZINC | 22x48



PATINA 22x64 & 22x48



ATTRACTION ANTIQUE BLACK 22x48



**EVANGÉLINE II** ZINC | 22x48

### Decorative silkscreen, etched and sandblasted glass.

Rich glass texture and character. Enjoy abundant natural light and welcome people into your home with the warmth and subtle charm of a Classic Series door. Classic doors create a warm, open feeling while still offering the privacy and security that you need. Our Classic Series door glass comes in a variety of silkscreen, etched and sandblasted finishes that add delicate charm to any doorway. You can even choose a Classic mini-blind door featuring maintenance-free, sealed mini-blinds that allow you to easily control light and privacy.



SIGNATURE | 22x36



LOUISBOURG | 22X48



LOUISBOURG | 22X36



BEETHOVEN | 22X36



ALYS | 22x48





### **CASEMENT**

Our best performing windows against snow, wind and rain. Designed to keep harsh weather out, our casement windows are energy efficient, reliable and practical. They open out to a full 90 degrees via dual or single-arm crank operators and are hinged at the side, making them a great choice for the main and upper levels of your home.

Available in Supreme, Heritage, Estate and Select window types.



### SINGLE HUNG

Our single hung windows are easy to clean and take up no additional space when open. The bottom sash slides up to open, stays in place, and tilts in for quick and easy cleaning. Since our single hung windows do not open outward, they're a great choice for rooms that face decks, porches and walkways. Enjoy reduced energy costs with our improved version of this classic window design.

Available in Supreme and Select window types.











Coventry (Optional)



Craftsman (Optional)



Santa Fe (Optional)

With Moulded wood composite doors you get both functionality and style. Choose from a medley of popular door styles, including Madison, Cambridge, and Santa Fe, while choosing between smooth or wood grain finish. Available with primed finish.



### MAPLE LEAF \* HOMES

Maple Leaf mouldings are available in a variety of profiles from our standard colonial profile, our upgrade wide trim package, our contemporary square edge profile and our Classic Profile complete with Boston Headers. Our mouldings are milled from solid pine and come with a high quality spray painted finish or a stained or clear finish with a sprayed lacquer finish to ensure many years of maintenance free protection.

#### STANDARD TRIM PACKAGE

Doors – 2 ¼" trim Windows – 2 ¼" trim Baseboard – 3 ¼" trim

**Colonial Trim** 

Standard

Options: 2 ½" Rossettes (windows and/or doors) 6 ½" extended window sills c/w 2 ½" Apron



### **CLASSIC TRIM PACKAGE**

Doors – 3 1.2" trim with plith blocks and boston headers Windows – 3 1.2" trim with boston header and 6  $\frac{1}{2}$ " estended sills c/w 3" apron Baseboard – 5  $\frac{1}{4}$ " c/w with outside and inside corner blocks



## **LIKO** Cambridge

IKO's Most Popular Shingle Gives You an (Almost) Unfair Advantage.



Colour Featured: Dual Black



5-7/8" EXPOSURE



IKO® ADVANTAGE SIZE






WEATHERWOOD



**DUAL BLACK** 




**DUAL BROWN** 



VINTAGE GREEN

HARVARD SLATE



To ensure complete satisfaction, please view several full size shingles and an actual roof installation prior to final colour selection as the shingle swatches and photography shown online, in brochures and in our app may not accurately reflect shingle colour, and do not fully represent the entire colour blend range, nor the impact of sunlight.

<sup>1</sup> See Limited Warranty at IKO.com for complete terms, conditions, restrictions, and application requirements. Shingles must be applied in accordance with application instructions and local building code requirements. <sup>2</sup> Blue granules may fade after extensive exposure to the sun's ultraviolet rays. **Note**: Product and colour availability may vary by region. Featuring an algae-resistant granule that helps inhibit discolouration caused by blue-green algae. Find out more about IKO products now by talking to an IKO Sales Representative, your professional roofing contractor or contact us at: **Canada 1-855-IKO-ROOF (1-855-456-7663)**, or visit our website at: **IKO.COM**.

NOTE: COLOURS ABOVE ONLY AVAILABLE IN SELECT SHIPPING AREAS



roofingelevated.com








### NovikShake<sup>™</sup> RS8


**ROUGH SAWN 8' SHAKE** 



## **NOVIK**Shake<sup>m</sup>

NovikShake RS8 is also available in Blended and Solid color collections. Please refer to our website for more information.

## **Novik**Stone<sup>™</sup>



### NovikStone<sup>™</sup> **DS**

DRY STACK STONE

Representation of colors may be slightly different due to printing process. Check color samples for actual colors.





### KITCHENS WITH PERSONALITY.

Colors shown in this brochure may vary slightly from the actual stain or coating. For an accurate representation, please consult your authorized Glenwood Kitchen distributor.

**GLENWOODKITCHEN.COM** 



OAK NUVONOIR STAIN MODEL: MC-00-XQ



CHERRY SLATE STAIN MODEL: WD-X1-S01-X9-XQ



CHERRY COFFEE BEAN STAIN MODEL: WD-X1-V00-X7-XU



OAK TRUFFLE STAIN MODEL: WD-61-V00-X5-XQ/OP52



MAPLE ESPRESSO STAIN MODEL: WD-X1-V00-X5-XQ/OP53



HICKORY SLATE STAIN MODEL: WD-X1-S01-X7-XQ



BIRCH SLATE STAIN MODEL: WD-X1-V00-X5-XQ/OP54



OAK GOSSAMER GREY FROST MODEL: WD-X1-V00-X5-XQ



BIRCH HISTORICAL FRENCH VAN ILLA LACQUER, MODEL; WD-X1-S01-X1-XA

**SOLID LACQUER DOORS** 



BIRCH PAPRIKA STAIN W/BLACK GLAZE T1 • MODEL: WD-X1-S01-X1-XA



BIRCH BLACK LACQUER W/WORN OFF EDGES • MODEL; WD-X1-S01-X5-X0



BIRCH ANTIQUE WHITE LACQUER W/COCOA GLAZE T3 MODEL: WD-X1-S04-X1-XQ



BIRCH CLASSIC GREY LACQUER W/BLACK GLAZE T1 MODEL: WD-X1-V00-X1-XQ



MDF WHITE LACQUER MODEL: MF-X1-M31-01-XQ



BIRCH PEBBLE GREY LACQUER MODEL: WD-X1-V00-X9-XQ

#### MULLION



MDF GOSSAMER GREY LACQUER MODEL: MF-X1-M38-01-XQ



BIRCH SINFUL STAIN MODEL: M101-CO (WD-X1-V00-X5-XQ)



#### ADD ANOTHER DIMENSION TO DESIGN...

Belanger Laminates countertops offer exclusive edge profiles and a seamless countertop that provides a whole new level of style and sophistication. Belanger Laminates countertops take the look of natural surfaces and combines it with the enhanced performance of laminate

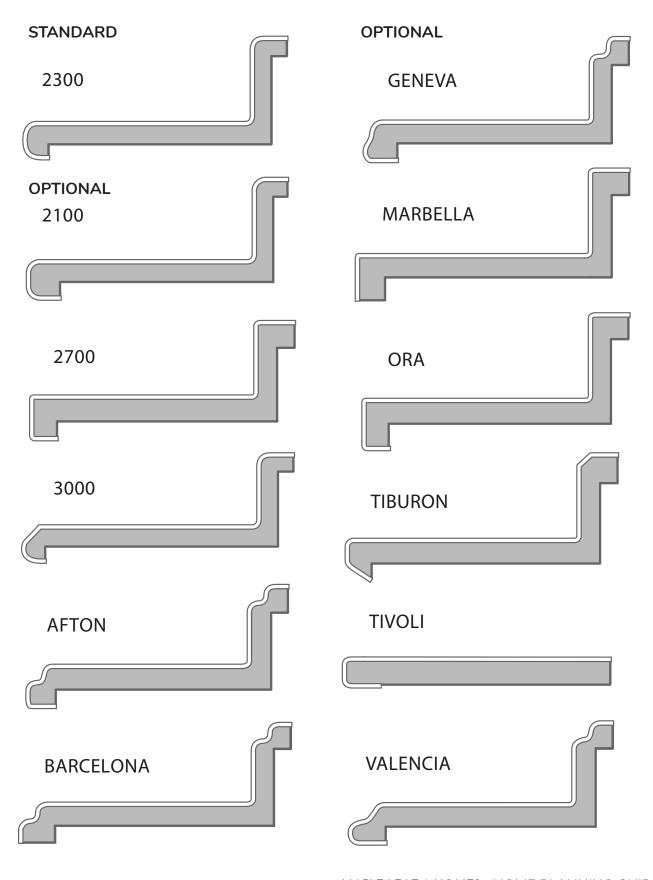
#### **ENDLESS POSSIBILITIES**

Belanger Laminates offers an extensive selection of laminate colours from all major manufacturers.

WWW.BELANGER-LAMINATES.COM



### **PROFILES**





Peerless faucets offer proven design in a range of styles and finishes presenting consumers and trade professionals an easy way to refresh the bathroom and kitchen.

peerlessfaucet.com





Single Handle Centerset Lavatory Faucet
P88620LF



### The look is timeless. The performance is legendary.

At Waltec Industries, we pride ourselves with providing Canadians with quality faucets. It's been over a hundred years since our first products came off the production lines and Waltec products are still known as the "workhorse" of faucets.



## SINGLE LEVER PRESSURE BALANCED TUB & SHOWER

10W243

- Pressure Balancing Cartridge with integral spool and sleeve assembly.
- Adjustable hot water limit stop.
   Turn on and off through the cold position.
- · Metal lever handle

waltecfaucets.ca




#### see what Delta can do

### Every design starts with inspiration.

Since 1954, Delta Faucet Company has looked at the world around us for inspiration, not just in our designs but in our inventive technologies. As we innovate the way people interact with water every day, we're doing it with a focus on fresh, versatile styles that are sure to catch your eye.

deltafaucet.ca







#### STANDARD



RDL2031/3 Complete with waste fittings.

#### **OPTIONAL**



QDLF2031/8/1
Dualmount for installation above or below counter. Complete with waste fittings.



**KGDL2031/80N**Complete with one bottom grid and waste fittings. Optional color matched faucet and soap dispenser available.



**Kindred Accessories** ... for a little extra help in the kitchen.



KWD125C1/EZ

Available in batch & continuous feed models.




**KFPDPD1700** & **KSD1700**Availble in five nature inspired colors.



### Innovative Shower Wall Panels Installs in just 1 day!

U tile by MAAX is an innovative shower wall solution that comes in a range of rich colors, deep textures and stylish patterns that look exactly like tile but without the hassles. A selection of more than 20 patterns and colors is being offered in our Designer Series. See for yourself at www.utilebymaax.com



### THE ANSWER TO YOUR COMFORT NEEDS



°STELPRO offers a unique portfolio of innovative products, designed and manufactured in Canada to the highest of standards. From heating and ventilation to electronic controls, °Stelpro is your global comfort solution to enhance your clients' living environment. Peak performance is complimented by optimal efficiency and

striking designs, uniting all aspects of comfort.











Beauflor® Resilient Flooring is one of the most extraordinary and fastest growing flooring products available. When you consider its ability to blend authentic beauty, unlimited patterns and unparalleled durability you begin to understand it's not just another flooring product. Beauflor® captures the natural essence and textures of wood flooring, ceramic tiles and slate with advanced photographic technology that replicates natural materials. It's natural looking beauty, performance and value has made it a favored flooring product in the RV, Marine, Manufactured Housing and Multi Family Housing Industries.

### Beauflor® Stands Up To Wear, Stains and Extreme Temperatures

Beauflor's resilient flooring surface, an Engineered Composite, is highly resistant to tears, rips and gouges. Ultra Grip® is added to the surface for greater peace of mind and safety underfoot. To keep your floor looking new for years Beauflor adds Multi-Protect™ in the top layer to resist staining agents like oil, gas, hair color, iodine, mustard — all the possible accidents that can happen in daily life. Unlike vinyl floors with paper or felt backing, Beauflor is produced with unique stable backings that remain stable and resist curling and tearing even in extreme hot or cold temperatures. We back that up with a unique cold crack warranty. However You View it Beauflor® is Exceptional RV Flooring

#### **Exceptional Durability**

Beauflor's engineered composite wear surface for RV's is so amazing it actually compares favorably with high-quality ceramic flooring! Beauflor has revolutionized resilient flooring for the RV industry with its ability to marry textiles to composite resilient flooring in seamless widths up to 8'2" for the RV industry. Beauflor's PVC backing eliminates curling and cold cracking commonly experienced in the antiquated paper or felt backed vinyl floor products.

#### **Quiet and Comfortable**

PVC Foam backings result in quieter and more comfortable floors unlike most hard surface floors such as wood, laminate, vinyl and ceramic.

#### **Safety Underfoot**

Ultra Grip® is embedded within the "wear" surface of Beauflor® and provides greater safety underfoot in dry or wet conditions compared to laminate, vinyl, ceramic and wood floors.

#### **Unparalleled Selection and Value**

Beauflor® offers a complete collection of resilient floors that allow the designer or manufacturer a choice of styles, underfoot comfort and product performance suited for every application.

Beauflor's Unique Selling Proposition is its complete value consisting of lower cost, superior performance and authentic beauty.

#### STANDARD COLOURS



MAPLE LEAF \* HOMES HOME PLANNING GUIDE

VINYL FLOORING



## Fronotex



Parisienne Oak D2323



Oak Lava D4749



White Washed Oak D2987



Harbour Oak D3570



Harbour Oak Gray D3572



Prestige Oak Gray D4167



Prestige Oak Light D4169





3¼" Select & Better Birch Semi-Gloss



3¼" Select & Better Oak Semi-Gloss



Yukon Stain



3¼" Select Birch Yukon Stain



31/4" Select Birch Walnut Edition Stain




3¼" Select Oak Walnut Edition Stain

### NOTES



### 

### NOTES



## MAPLE LEAF + HOMES

655 Wilsey Road Fredericton, NB E3B 7K3 Tel: 506 459 1335

www.mapleleafhomes.ca

**RETAILER:**